





New Times, New Apeos

The new "Apeos" offers advanced features with high security level and easy operability to help business diversify with times. "Apeos" devices are able to connect smoothly with a variety of solutions and services to realise an all new agile remote workstyle of working anytime, anywhere.





Small - Smart - Scalable Solution for your everyday business requirements

Apeos 3560 / 3060 / 2560

Copy/Print	Scan	Fax ^{*4}	Printing Resolution	Control Panel	
2560 25 555*1	Colour/Monochrome 2 sided Scanning 80 ppm*2*3 1 sided Scanning 55 ppm*3		1,200 × 1,200 dpi ^{*5}	7" Tilted Colour Touchscreen	•Wireless LAN Supported •Mobile Supported •Cloud Interactive

^{*1:} A4 LEF. *2: Single pass DADF model (2 sided scanning). *3: A4 LEF 200 dpi to Folder. *4: Optional. *5: Print Function.

Various combinations



Standard Configuration Model-1T



With 1 Tray Module*



With 1 Tray Module with Cabinet*



With 3 Tray Module*



With Side Tray* Supports distribution output for each of copy, print, and fax jobs

Uncompromising usability along with compatibility

Multipurpose device with small footprint and easy setup

- Compact design with width of 590 x depth of 659 mm
- Select a right configuration of 1, 2 or 4 trays as per your growing





2 tray configuration with its optimal height and adjustable UI makes it easy to operate for all (including people with special needs).

Shared machines for offices.

Increase to maximum paper capacity of 2,096 sheets*.

* 80 gsm Paper, Standard + 3 Tray Module (optional).



Uncompromising Image quality

- High-resolution printing of 1,200 x 1,200 dpi achieved with LED printhead
- Image Enhancement processing reproduces diagonal lines and the outlines of characters, which can become jagged when printed, more
- Achieved print that is eye-friendly and easy to scan by taking advantage of the low temperature fusing properties of EA-Eco LGK toner with lower

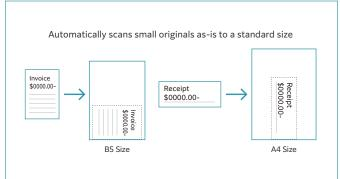
Quick startup and output for greater efficiency

- Fast Boot Mode prepares the operation panel in 6 seconds*1
- The control panel becomes operatable from Low Power Mode in only 1
- Quick warm up in less than 28 second
- First Copy Output Time in 4.5 seconds*3
- $^{\star}1$: Depending on the status of the main unit and configuration of options, it may not operate or take more than 6 seconds.
- *2: Please specify the time to Sleep Mode longer than the time to Low Power Mode.
- *3: A4 LEF.

Quick scanning of high-volume originals*1

- Up to 80 ppm can be read at high speed in Scan*2
- Up to 130 sheets can be loaded
- One pass DADF will not damage the original document
- Instantly scan without manual entry of each original size
- Automatically converts custom size originals to standard size
- *1: Single pass DADF model.
- *2: 1 pass 2 sided scanning. Our Standard Paper (A4 LEF), 200 dpi, to Folder.





Direct scan to or print from USB* for efficient operations

- You can directly print the documents stored on a USB flash drive or scanned data can be directly stored on a USB flash drive without using a PC
- * Optional.



Various finishing options are available according to your needs

Finisher-A2



Finisher-B4/B5 with Booklet Maker Unit



Supports single and double Staple-free Stapling *1



- *1: Staple-free stapling is available with Finisher-B5.
- *3: Booklet Maker Unit is required. When specifying Saddle Staple or Single Fold with Finisher-B4/B5, paper is not folded but creased.
- *4: 80 gsm paper or less.

Quick and simple operability

Simple layout with easy navigation

Black and gray tone UI gives better contrast for easy recognition.

- Icons are evenly spread for easy recognition
- Consistent operation steps of each function for easy recall
- Home screen personalisation for ease of access to commonly used functions
- Pin regular settings for registering frequent or repeated jobs
- Clear visible light notifications for completed or error jobs
- Subtle sound notification for alert and attention



Smartphone becomes a "portable operation panel"

Seamless connectivity with mobile devices for Copy, Fax, Print, Scan*1 jobs using the Print Utility*2 application.

- Mobile device can be used as an alternative UI for operations control to minimise common touch points
- Frequent settings can be saved as "Favourites"
- Directly send fax or email with the addresses stored in the smartphone
- Minimise printer touch points for hygiene reasons
- Quickly establish direct Wi-Fi connection by scanning the QR code on the user panel

Note: Connect to machine via wireless environment or Wi-Fi direct connection.

- *1: Scan to Mobile, E-mail, Scan to Folder.
- *2: It can be downloaded free of charge from Google Play™ or App Store.

Flexibility in office layout

Supports wireless LAN environment*1.

- Supports free addressing in the office with Wi-Fi support
- Up to five Wi-Fi Direct multifunction devices can be connected at the same time
- Supports direct mobile printing*2
- Print Utility, AirPrint, and Mopria® Print Service are supported
- *1: Optional.
- *2: When connecting to Wi-Fi Direct.

Print out from any multifunction device within the office

With Server-less On-Demand Print*, you have the flexibility to print and collect the print outs from any of the connected multifunction devices.

- Improves productivity by printing from another available multifunction device when the current device is in use
- Up to 100 units can be linked
- Specific job settings can be revised at the device level to save time (1 sided to 2 sided, adding staple, all monochrome)
- * Optional.

Simple device management with Server-less Authentication

Server-less Authentication* enables user information to be synchronised among multifunction devices in the same group and allows administrators to reduce their workloads.

- Simply tap your card to link the user ID with the multifunction device
- The ID information is automatically shared with the other multifunction devices in the same network
- Authentication can be performed with any devices in the office
- * Optional.



Various features saving time and effort in scanning operation

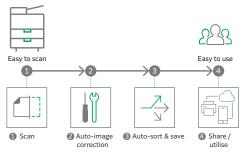
Scanned data can be transferred through a variety of methods including Email, URL, and send to PC (SMB/FTP/SFTP).

- Data can be sent by using multiple features simultaneously
- Improve your digitalisation process with features including automatic orientation of scanned page to upright position, correcting the skewed page, or removing blank pages
- In addition to TIFF and JPEG, the scanned data can be converted to various formats such as PDF with searchable OCR enabled*, DocuWorks, and Excel/Word with editing enabled*
- With ScanAuto, you can easily send the scanned data to your e-mail address by simply pressing a button scanned data to your e-mail address by simply pressing a button
- * Optional.

Digitisation of paper documents for effortless document management

With Scan Delivery*, you can automatically process and store scanned images by simply pressing the preset button for each workflow or document type.

- Automate to set file format, file name, OCR*, etc.
- Automatically stores scanned and processed documents in the appropriate destination
- Specify particular words or characters in a document as the folder or file name
- ullet 0 and other frequently mis-recognised characters can be read correctly
- * Optional.





QR codes and bar codes application

Where QR code or bar code is available on the headsheet or content body of the original document for scanning, Scan Delivery will recognise and process the information accordingly.

Streamline operations for remote work style

Do not miss any faxes when you are working remotely

Paperless fax function automatically stores received faxes into folders which can be transferred to a PC or sent as emails.

- Received faxes can be forwarded to your mobile device by email
- Received faxes can be transferred to Working Folder*1
- It can be sorted by fax number, date received, and person in charge*2
- Incoming fax processing can be switched by time, day of the week and period*2
- For example, you can switch from paper-based output to an electronic transfer in a single operation*²
- *1: Cloud services provided by FUJIFILM Business Innovation. A separate contract is required.
- *2: Optional.

Easy and secure output even when you are working remotely

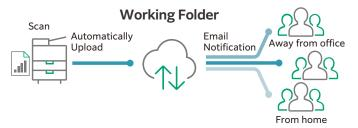
With Cloud On-Demand Print*, you can register documents from a PC or mobile device to the cloud server and print them from the designated multifunction device.

- Can be operated securely using a User ID and password
- Fear of loss or stolen data is minimised
- No dedicated driver is required
- * Cloud services provided by FUJIFILM Business Innovation. A separate contract is required.

Share information anytime, anywhere

With Working Folder* and internet access, documents can be viewed regardless of time and location.

- Can be linked smoothly with multifunction devices, DocuWorks, and mobile devices
- Documents in Working Folder can be printed from the control panel
- Scanned documents will be assigned a file name and stored in Working Folder. An email notification will be sent to relevant users

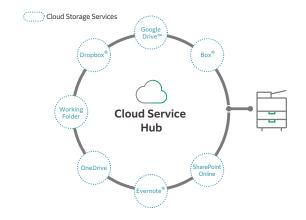


* Cloud services provided by FUJIFILM Business Innovation. A separate contract is required.

Centralised cloud integration

Cloud Service Hub* allows single sign-on to multiple cloud storage services.

- Specific storage location can be assigned for scanned documents directly from the multifunction device
- Searching documents from multiple cloud services is supported
- Full-text search on scanned documents can be performed with OCR



* Cloud services provided by FUJIFILM Business Innovation. A separate contract is required.

Supporting Universal Print by Microsoft

By registering multifunction devices to Universal Print by Microsoft in advance, users* authenticated with Azure AD can print from anywhere through cloud.

 $\hbox{^* Organizations with or Microsoft Windows Enterprise or Microsoft 365 subscriptions}$

Towards a sustainable society

FUJIFILM Group strive for developing a sustainable society by means of environment friendly products with less power consumption and ${\rm CO_2}$ emissions.

- Reducing energy consumption
 - -Less energy & noise with high resolution printing on LED printhead
 - -Low temperature fusing & high quality print with EA-Eco LGK toner
 - -Smart Energy Save distributes power only to the features requested by users
- Smaller carbon footprint
 - -Reduce CO_2 emissions by adoption of environmentally friendly inedible woody biomass plastic for selected parts
 - -Deploy recycling system that collects and recycles used devices and consumables

- Reducing wastage
- -Zero waste & contamination free setup with Staple-free Staple
- -Reduce unnecessary paper consumption by using functions like paperless fax, multi-up printing, scan workflow and authentication process to restrict wasteful printing







Hospitality (Food and Service) Industry

Hospitals

- Inclusive society
 - -Switch swiftly between multiple languages* on the UI panel for a diverse workforce in your office
- * Japanese, English, Chinese (Simplified/Traditional), Korean, Thai, Vietnamese, and Indonesian.

Safeguard important information

Information is an important asset which should be protected at all cost

Protect from unauthorised user

Multiple options of setting user authorisation allow administrator to select a right combination as per given environment.

- Local Authentication
- Authentication by Remote Server*
- IC Card Authentication*
- User-specific feature access
- Private Charge Print
- * Optional

Additional layer of unwanted access can be created for specific users. (e.g. guests).

- Secondary Ethernet Kit*
- * Optional.

Protects Data

Protects against any malicious intent of hacking, tampering with device / system settings.

- Encryption of stored data
- Uses TPM* 2.0 chip for encryption key management
- Deletes settings and document information all at once
- * Trusted Platform Module

Protects the information by means of strong encryption while transferring it between devices, servers etc.

- Encryption of communication paths by SSL/TLS or IPsec
- Encryption when transferring via SMBv3 and SFTP
- Scan file encryption/signature
- Email encryption and signature by S/MIME
- TLS version limit
- Elliptic curve cryptography
- WPA3

Protect from unauthorised access

Protects device settings at multiple levels by clearly demarking change restrictions for different target audience - End users, IT administrators and Service Engineers.

- Service representative operation restriction
- Account lock to prevent unauthorised access
- Information for changing the default password
- Warnings displayed when using global IP address

Prevents unauthorised program from installing without notice. Robust IT audits are supported with device data logs for easy tracking.

- Software signature verification
- Remote update restrictions
- IP address filtering
- Tampering detection at startup and automatic restoration when tampering is detected
- Prevention of tampering during operation
- Audit log
- Audit log system transfer

Prevents operation errors

Prevents information leakage due to inadvertent mistakes by administrators and users.

- Scan documents to be delivered to fixed destination
- Re-enter fax recipient
- Annotations
- Hidden text printing*
- * Optional.



Reliable support system

Easy solutions to resolve problems

From supplies replacement to unexpected device failures, most problems can be resolved without waiting for the service representatives or sales representatives.

1. Resolve problem using the "Help" function on the device

- Self Help information is available on the control panel
- Self Help information can be accessed via the mobile device by scanning the QR code displayed on the control panel





2. "Remote Assistance" with the help of operators

- Connects directly to the Support Centre
- An operator will remotely access the multifunction device to resolve the problem by guiding through the steps on the shared control panel

Keeping a close eye on your multifunction device on a daily basis

Monitoring the multifunction device status to minimise operation down time.

- Check billing meter
- Automatically delivers consumables when cartridges level is low
- Detect machine errors for early invention to rectify the problem Note: You need to apply for using the EP service. (free of charge).

Making a backup of multifunction device's settings

Device Setup Editor is a free tool which helps you both, in editing device setting and creating a much-needed information backup for business continuity reasons.

- A back up the device / printer settings can be created onto the PC
- Administrator can optimize device usage by viewing/editing these settings, best suited for their environment.
- When installing a new device, these settings can be migrated (or cloned) from the existing device to the new device

Apeos 3560 / 3060 / 2560 **Functions & Specifications**

Basic Specifications / Copy Function

Item		3560	3060	2560	
Туре		Desktop / Console			
Memory capacity		4 GB (Max: 4 GB)			
Storage Device Capacity*1					
Scan Resolution		600 x 600 dpi			
Printing Reso	olution	1,200 × 1,200 dpi			
Warm-up Time*2		temperature)	seconds or less (23	degrees Celsius room degrees Celsius room	
Recovery Time	ne from Sleep Mode)	14 seconds or less (2	23 degrees Celsius ro	om temperature)	
Original Size		Maximum of A3, 11 x	17", 297 x 432 mm f	or both Sheet and Book	
	Max	A3, 11 x 17"			
D 6:	Min	A5 [Postcard (100 x 148 mm), when using Bypass Tray]			
Paper Size	Image loss width	Lead edge 4.0 mm, Trail edge 2.0 mm, Right/Left edge 2.0 mm			
Paper	Paper Tray	60 to 256 gsm			
Weight*4	Bypass Tray	60 to 216 gsm			
First Copy O		4.5 sec. (A4 LEF)			
	A4 LEF / JIS B5 LEF	35 ppm	30 ppm	25 ppm	
Continuous	A4	26 ppm	23 ppm	19 ppm	
Copy Speed*5	JIS B5	13 ppm	13 ppm	11 ppm	
	JIS B4	22 ppm	20 ppm	16 ppm	
	A3	19 ppm	17 ppm	14 ppm	
	Standard				
Paper Tray Capacity*6	Optional	500 sheets x 1-tray + Bypass Tray 96 sheets 1 Tray Module / 1 Tray Module with Cabinet: 500 sheets x 1-tray 3 Tray Module: 500 sheets x 3-tray			
	Max	2,096 sheets [Stand		le1	
Output Tray Capacity*7		Upper Center: 250 sheets (A4 LEF), Lower Center: 250 sheets (A4 LEF)			
Power Suppl	V	AC220-240 V +/- 1		common	
Maximum Power Consumption		1.76 kW (AC220 V +, Sleep Mode: 0.4 W (, Low Power Mode: 51 Ready Mode: 93 W (/- 10%), 1.92 kW (AC AC230 V +/- 10 %) 1 W (AC230 V +/- 10	C240 V +/- 10%)	
Dimensions	Model-CPS	W 590 x D 659 x H W 590 x D 659 x H installed.) W 590 x D 659 x H with Cabinet is insta	771 mm 885 mm (when opt 1,122 mm (when o alled.)	cional 1 Tray Module is ptional 1 Tray Module ptional 3 Tray Module	
Difficusions	Model-CPS-B	installed.) W 590 x D 659 x H with Cabinet is insta W 590 x D 659 x H is installed.)	881 mm (when opt 1,118 mm (when o alled.)	cional 1 Tray Module is ptional 1 Tray Module ptional 3 Tray Module	
Weight*8	Model-CPS	80 kg (when option	al 1 Tray Module with	n Cabinet is installed.)	
. voigilt	Model-CPS-B	57 kg 67 kg (when option 79 kg (when option 82 kg (when option	al 1 Tray Module with	n Cabinet is installed.)	

- *1: The Storage Device Capacity is not totally available for customers.
 *2: It may change depending on usage conditions.
 *3: Embedded Plug-ins / Custom Services are enabled as factory default. You can change the settings if needed.
 *4: It is recommended to use our recommended paper. Correct print output may not be possible depending on the requirement.
 *5: The speed may be reduced due to the image quality adjustment.
 *6: 80 gsm paper.
 *7: 70 gsm paper.
 *8: Including Toner Cartridge.

Print Function

Item		Description
Type		Built-in type
Continuous I	Print Speed*1	Same as the Basic Specifications / Copy Function
Printing	Standard	[PCL Driver] Standard: 600 x 600 dpi, High Resolution: 1,200 x 1,200 dpi
Resolution	Optional	[Adobe® PostScript® 3™ Driver] Standard: 600 x 600 dpi, High Resolution: 1,200 x 1,200 dpi
Page	Standard	PCL5 / PCL6
Description Language	Optional	Adobe® PostScript® 3™
	Standard	[PCL Driver] Windows 11 (64bit), Windows 10 (32 bit / 64 bit), Windows 8.1 (32 bit / 64 bit), Windows Server 2019 (64 bit), Windows Server 2016 (64 bit), Windows Server 2012 RZ (64 bit), Windows Server 2012 (64 bit)
Supported Operating		[Mac OS X Driver] macOS 12 / 11 / 10.15 / 10.14 / 10.13
System*2	Optional	[Adobe® PostScript® 3^{TM} Driver] Windows 11 (64bit), Windows 1.0 (32 bit / 64 bit), Windows 8.1 (32 bit / 64 bit), Windows Server 2019 (64 bit), Windows Server 2016 (64 bit), Windows Server 2012 R2 (64 bit), Windows Server 2012 (64 bit) macOS 12/11/10.15/10.14/10.13
Interface	Standard	Ethernet 1000BASE-T / 100BASE-TX / 10BASE-T, USB3.0
ппенасе	Optional	Wireless LAN (IEEE 802.11a / b / g / n / ac)

^{*1:} The speed may be reduced due to the image quality adjustment. The printing speed may be reduced depending on the document.
*2: Please refer to our official website for the latest supported OS.

Scan Function

Item		Description		
Туре		Colour Scanner		
Scan Resolution		600 x 600 dpi, 400 x 400 dpi, 300 x 300 dpi, 200 x 200 dpi		
Scan Speed		Same as the Scan Speed for the Duplex Automatic Document Feeder		
Interface	Standard	Ethernet 1000BASE-T / 100BASE-TX / 10BASE-T		
interrace	Optional	Wireless LAN (IEEE 802.11a / b / g / n / ac)		

Fax Function (Optional)

\ 1	•
Item	Description
Original Size	Max: A3, 11 x 17", Long document (Longest 600 mm)
Recording Paper Size	Max: A3, 11 x 17"; Min: A5
Transmission Time	2 seconds and more but fewer than 3 seconds*1
Transmission Mode	ITU-T G3
Applicable Lines	Telephone subscriber line, PBX, Fax communication (PSTN),

^{*1:} When A4 size document with approximately 700 characters is transmitted in standard image-quality (8 x 3.85 lines/mm) and in high-speed mode (28.8 kbps or faster, JBIG). Only indicates the time for transmitting the image information and does not include the communication control time. The total communication time will vary depending on the contents of the document, the type of machine receiving the fax, and line condition.
*2: No. of FAX lines is up to 3 ports. Port refers to number of channels for FAX.

Duplex Automatic Document Feeder

Item		3560	3060	2560
Original Size / Paper Weight		Max: A3, 11 x 17"; Min: A5*1 38 to 128 gsm (In Duplex: 50 to 128 gsm)		
Capacity*2		110 sheets		
Scan	Copy (A4 LEF, Simplex)	35 ppm	30 ppm	25 ppm
Speed*3	Scan	B/W: 55 ppm	, Colour: 55 ppm cument (A4 LEF), 20	0 dpi. to Folder1

- Note: Installed for Model-CPS as standard.
 *1: The minimum custom size is 125 x 85 mm.
 *2: 70 gsm paper.
 *3: The scanning speed varies depending on the documents.

Duplex Automatic Document Feeder [1 pass, 2 sided scanning]

Item		3560	3060	2560
Original Size / Paper Weight		Max: A3, 11 x 17"; Min: A6*1 38 to 128 gsm (In Duplex: 50 to 128 gsm)*2		
Capacity*3		130 sheets		
Scan	Copy (A4 LEF, Simplex)	35 ppm	30 ppm	25 ppm
Speed*4	Scan	B/W: 55 ppm, Colour: 55 ppm (1 pass, 2 sided scanning: B/W 80 ppm, Colour 80 ppm)[Standard Document (A4 LEF), 200 dpi, to Folder]		
N				

- Note: Installed for Model-CPS-B as standard.
 *1: The minimum custom size is 49×85 mm.
 *2: Custom sizes from 49 x 85 mm to 55 x 91 mm are available from 38 to 209 gsm.
- *3: 70 gsm paper. *4: The scanning speed varies depending on the documents.

Side Tray (Optional)

(/
Item	Description
Paper Capacity*	100 sheets
Dimensions	W 347 x D 419 x H 201 mm

^{*: 70} gsm paper.

Finisher-A2 (Optional)

Item		Description	
Type		Sort (Offset available) / Stack (Offset available)	
Paper Size		Max: A3, 11 x 17"; Min: Postcard (100 x 148 mm)	
Paper Weig	ht	60 to 256 gsm	
Paper Capacity*1		[Without Stapling] A4: 500 sheets; JIS B4: 250 sheets; A3 or larger: 200 sheets; Mixed Size Stacking*2: 250 sheets [With Stapling] 30 sets	
	Capacity	A4: 50 sheets (90 gsm or less), JIS B4 or larger: 30 sheets (90 gsm or less)	
Staple	Paper Size	Max: A3, 11 x 17"; Min: JIS B5 LEF	
Stable	Paper Weight	60 to 256 gsm	
	Position	Single stapling, Dual stapling	
Dimensions*3 / Weight		W 658 x D 461 x H 238 mm, 11 kg	
*1: 70 gsm p	aper.		

*1: /U gsm paper.*2: When larger size sheets are stacked on top of smaller size sheets.*3: Width 478 mm when the paper support is stored.

- NOTES

 J) If the storage media of the base unit fail, loss of received data, accumulated data, registered setting data, etc. may occur. In no event shall "the company" be liable for any damages whatsoever arising from loss of data.

 2) Functional spare parts will be available for at least 7 years after the product is no longer manufactured

Finisher-B4 / B5 (Optional)

*4	sheets, Mixed Size Stacking*5: [With Stapling] A4: 100 sets of larger: 75 sets or 750 sheets [With Booklet Finishing*7] 50	sheets, JIS B4 or larger: 1,000 300 sheets or 1,000 sheets*6, JIS B4 or		
*4	60 to 256 gsm [Without Stapling] A4: 2,000 sheets, Mixed Size Stacking*5: [With Stapling] A4: 100 sets larger: 75 sets or 750 sheets [With Booklet Finishing*7] 50	300 sheets or 1,000 sheets*6, JIS B4 or		
*4	[Without Stapling] A4: 2,000 sheets, Mixed Size Stacking*5: [With Stapling] A4: 100 sets larger: 75 sets or 750 sheets [With Booklet Finishing*7] 50	300 sheets or 1,000 sheets*6, JIS B4 or		
*4	sheets, Mixed Size Stacking*5: [With Stapling] A4: 100 sets of larger: 75 sets or 750 sheets [With Booklet Finishing*7] 50	300 sheets or 1,000 sheets*6, JIS B4 or		
	[vvitn Fold"/] 500 sheets	[Without Stapling] A4: 2,000 sheets, JIS B4 or larger: 1,000 sheets, Mixed Size Stacking. 5: 300 sheets [With Stapling] A4: 100 sets or 1,000 sheets. JIS B4 or larger: 75 sets or 750 sheets [With Booklet Finishing. 50 sets or 600 sheets [With Fold. 50] 50 sheets		
apacity	50 sheets (90 gsm or less)	Staple: 50 sheets (90 gsm or less), Staple-free Staple*8*9: 10 sheets (80 gsm or less)		
aper Size*10	Max: A3, 11 x 17"; Min: A5 LEF			
aper Weight	60 to 256 gsm	Staple: 60 to 256 gsm, Staple-free Staple*8*9: 60 to 105 gsm		
osition	Single stapling, Dual stapling			
umber of Holes	2-hole / 4-hole punch or 2-hole / 3-hole punch (US Specification			
aper Size*12	Max: A3, 11 x 17"; Min: A5 LEF			
aper Weight	60 to 220 gsm			
apacity	Saddle Staple: 15 sheets; Single Fold: 5 sheets			
aper Size	Max: A3, 11 x 17"; Min: A4, Letter			
aper Weight	Saddle Staple: 60 to 80 gsm*13, Single Fold: 60 to 105 gsm			
	W 607 x D 653 x H 1,041 mm With Booklet Maker Unit: W 6			
	26 kg, Punch Kit: + 2 kg, Booklet Maker Unit: + 10 kg	29 kg, Punch Kit: + 2 kg, Booklet Maker Unit: + 10 kg		
a a a	per Weight sition mber of Holes per Size*12 per Weight pacity per Size	per Weight 60 to 256 gsm Single stapling, Dual stapling mber of Holes 2-hole / 4-hole punch or 2-hole per Size 112 Max: A3, 11 x 17"; Min: A5 Liper Weight 60 to 220 gsm pacity Saddle Staple: 15 sheets; Sin per Size Max: A3, 11 x 17"; Min: A4, Liper Weight Saddle Staple: 60 to 80 gsm W 607 x D 653 x H 1,041 mm With Booklet Maker Unit: W 626 kg, Punch Kit: + 2 kg,		

Note: Finisher-B4 / Finisher-B5 is available only when optional 1 Tray Module with Cabinet or 3 Tray Module is attached to Main Unit.

Note: Only stapled stapling is available with Finisher-B4. You cannot add staple-free stapling function. Note: Both stapled stapling is available with Finisher-B4. You cannot add staple-free stapling function. Note: Both stapled stapling and staple-free stapling are available with Finisher-B5.

*1: The offset feature is set to disabled by factory default. The setting can be changed as necessary.

*2: Outputs less than 210 mm width are delivered without offset stacking.

*3: Paper in the sizes larger than A3 or 11 x 17" or smaller than A5 are delivered to the Centre Tray.

*4: 70 gsm paper.

*5: When larger size sheets are stacked on top of smaller size sheets.

*6: 75 sets or 750 sheets with dual stapling.

*7: The Booklet Finishing function requires the optional Booklet Maker Unit for Finisher-B. Make a crease allows you to fold easily. After a job with the Booklet Finishing function specified has been output, the next job may not be delivered until the sheets are removed from the output tray. Also, if larger size sheets are stacked on top of smaller size sheets after a job with the Booklet Finishing function specified has been run, the next job may not be delivered until the sheets are removed from the output tray. Also, if larger size sheets are stapling does not have binding force equal to stapled stapling. Bound part may be easily separated depending on the paper, temperature, humidity, and how the page is turned over.

*10: Available staple positions vary depending on the paper size.

*11: The Punch function requires the optional 2/4 Hole punch Kit for Finisher-B or US 2/3 Hole Punch Kit for Finisher-B.

*12: Available number of punch holes varies depending on the paper size.

*13: Covers can be up to 220 gsm (Extra Heavyweight).

*14: Inner connector within the body is excluded.

Enhanced basic functions

Copy

- Paper Supply
- Reduce/Enlarge Slight Reduction
- Auto 2 Sided Output
 Pages per Side
- (2 Pages / 4 Pages / 8 Pages)
 Copy Output (uncollated/collated)
- Copy (ID Card)
 Mixed Size Originals
- Original Size
 Background Suppression
- Book Copying / 2 Sided Book Copying
- Edge Erase
- Image Shift
 Mirror Image / Negative Image
- Image Rotation
 Booklet Creation
- Multiple-Up x Booklet CreationBook Copying
- Covers
- Poster
- Repeat Image
 Preset Repeat Image
- AnnotationsWatermark(optional)

- loint lob
- Sample Job
- Delete Outside / Delete Inside
 Staple / Hole Punch / Crease (optional)

Print

- PCL
- PostScript (optional)
- Multi-Model Print Driver 2
- Microsoft Universal Print
- Secure Print
 Sample Set
- Delayed Print Print from Folder
- Form Registration
- Multiple-Up
- Booklet Creation
- Multiple-Up x Booklet Creation Poster
- Covers / Separators

- Envelope printing
 Private Charge Print
 Charge Print
 Print from USB (optional)
- Staple / Punch / Crease (optional) Server-less On-Demand Print (optional)

Fax (Optional)

- G3 × maximum 3 ports (optional)
- Internet Fax SIP Fax (optional)
- Send Direct Fax
 Address Book (maximum 5,000 entries)
- Broadcast Transmission / Group Transmission
 Redial / Resend Unsent Documents
- Rotate 90 Degrees
- Preview
- 2 Sided Scanning Resolution

- Lighten / Darken
 Original Type
 Mixed Size Originals
 Transmission Header
- Priority Send / Delay StartCover Page
- Remote FolderTransmission Report
- Activity Report
 Re-enter Recipient
- Prevents Unsolicited FaxesProhibit Direct Fax

- Receive Paperless Fax
 Simple Image Log Support
 Paperless Fax Delivery (optional)

Scan (Optional)

- Scan to Folder
- (TWAIN driver/Web browser) Transfer via SMB/FTP/SFTP
- Email
- Scan (URL)
- Scan to USB (optional)
 Simultaneous transmission such as Email / Transfer via SMB, etc.
- ScanAuto
- PreviewColor Scanning

- 2 Sided Scanning
 Mixed Size Originals
 File Format: TIFF / JPEG / PDF*1 / XDW(DocuWorks)*2
- Microsoft Excel/Word format(optional)
 Single File for Each Page
- Searchable Text(optional)Job Flow Sheets
- Background SuppressionShadow Suppression
- Auto Upright OrientationSkew Correction
- Skip Blank Pages
- Book Scanning
- Scan Delivery (optional)

- *1: High Compression / Specific Color / Searchable Text / Security / Signature / Optimise For Quick Web
- *2: Searchable Text / Security / Signature

Others

- Local Authentication
- Remote Authentication (optional)
 Azure AD linked authentication (optional)
- IC Card Log In (optional)
 Serverless Authentication (optional)
- Secondary Ethernet (optional)
- Wi-Fi Support (optional)
- Data EncryptionData Overwrite (optional)
- Image Log (optional)
 Message screen from an administrator Job History Export

fujifilm.com/fbph

FUJ!FILM

FUJIFILM Business Innovation Philippines Corp.

25th Floor, SM Aura Tower, 26th St. Corner McKinley Parkway, Taguig City 1630 Philippines Tel. 632-8878-5200

The available model varies depending on the country/region. Please ask the sales representatives for details.

 $\overset{.}{\text{L}}$ The product specifications, appearance and other details in this brochure are subject to change without notice for improvements.

Note: More options may need to be added depending on the model.

Reproduction Prohibitions Please note that reproduction of the following is prohibited by law: *Domestic and foreign currencies, government-issued securities, and national bonds and local bond certificates: *Unused postage stamps, post cards, etc. *Certificate stamps stipulated by law. *Reproducing works forming the subject matter of copyright (literary works, musical works, paintings, engravings, maps, cinematographic works, drawings, photographic works, etc.) is not permitted unless the reproduction is for the purpose of personal use, family use or other similar uses within a limited circle.

personal use, family use or other similar uses within a limited circle.

Trademarks -FUJIFILM and FUJIFILM logo are registered trademarks or trademarks of FUJIFILM Corporation. Appeos, DocuWorks, Working Folder, Cloud Service Hub, Cloud On-Demand Print are registered trademarks or trademarks of FUJIFILM Business Innovation Corp. *Adobe, Adobe logo, PostScript and PostScript logo are either registered trademarks or trademarks of Adobe in the United States and/or other countries. *Apple, Mac, macOS, OS X and AirPrint are trademarks of Apple in c. registered in the U.S. and other countries and regions. *Mopria, the Mopria Logo, and the Mopria Alliance word mark and logo are registered and/or unregistered trademarks and service marks of Mopria Alliance, inc. in the United States and other countries. *All product names and company names mentioned in this brochure are trademarks or registered trademarks of their respective companies.



Before using the product, read the Instruction Manual carefully for proper use. Use the product with the power source and voltage specified. Be sure to establish ground connection. Otherwise, electronic shock may result in the case of a failure or